

Closed systems for extremely busy locations



Designing clean entrances.

emco TWINGUARD

The entrance mat as a design element

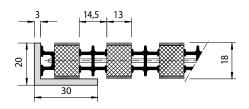
The emcoTWINGUARD entrance mat is ideally suited to being a deliberate design element in your entrance area, as its alternating nylon-pile rubber wiping strips and aluminium or brass scraping profiles create an attractive look. In addition, both the profiles and the inserts are available in different colours. Last but by no means least, the mat provides great functionality.



emco TWINGUARD

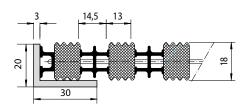
emco TWINGUARD ensures excellent performance and a standout look in very busy locations. The mat absorbs coarse and fine dirt as well as moisture, and the inserts can be used on both sides – which means double the service life.

The wiping strips are available in two different widths.




emcoTWINGUARD 18 nylon pile (NF) & aluminium





emcoTWINGUARD 18 rubber (G) & aluminium



emco AVIATOR Strong system for heavy use

emco AVIATOR is the right choice when a simple, fast and precise installation is required – simply using a clip-together connection.



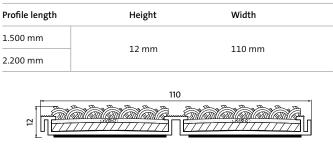
emco **AVIATOR**

The particularly wide and strong profile in lengths of 1500 and 2200 mm provides high dirt absorption and makes the system the perfect choice for heavily frequented areas. It is available in two colours for a more individual look.

Thanks to the double profile and practical clip-together connection, simple, fast and precise assembly is guaranteed. The only requirement is an even, flat mat well.

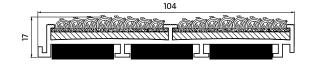
The mat is highly resilient, has extra-high and -wide walkingsound insulation and is easy to clean with a vacuum cleaner.


emco AVIATOR 12



emco AVIATOR 17

1.500 mm		
17		104 mm
2.200 mm	n 104	





emco GS 17 The mat for extremely busy locations


Top performance: the emcoGS17 entrance mat combines the tried-and-tested design of an emco entrance mat with a closed function for indoor and outdoor use. Any geometric form can be produced, making a completely bespoke design possible. The integrated scraper bar ensures the reliable removal of coarse dirt.



emco **GS 17**

This closed-version system alternative for buildings with very high footfall is particularly good at absorbing coarse dirt – this is ensured by rigid aluminium profiles and weather-proof profiled rubber inserts. Mat height is 17 mm.

Туре	Insert	Approx. height (mm)
GS 17 R	Ribbed carpet	17
GS 17 G	Rubber	17



Certificates



Awards









Memberships/associations





emco Service



We know how diverse project requirements can be. That's why we are happy to work with you to develop solutions for your project and offer many other practical services:

- telephone, digital and personal project guidance
- technical measuring service
- personal contact at www.emco-bau.com
- texts for invitation to tender at www.emco-bau.com

emco Bautechnik GmbH Postfach 1860 D-49803 Lingen (Ems) Germany Tel. (+49) 591 9140 500 Fax (+49) 591 9140 852 bau@emco.de emco UK Ltd. 5 Plough Road Wellington Telford TF1 1ET Tel. (+44) 01952 256446 Fax (+44) 01952 262940 enquiries@emcouk.co.uk

www.emco-bau.com

